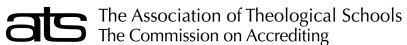


	4. Adminsions Data for Entering Charlests				
	1: Admissions Data for Entering Students				
Fall Data for	the Current Academic Year				
School:					
Respondent:	I	Email:			
Title:		Phone:			
Degree Progra	ms		mber of plicants	Number of Accepted	Number of Enrollees
Master's Degree	e Programs				
MDiv					
MA (prof)					
MA (acad)					
MA (both)					
ThM/MTh/STM					
Doctoral Degree	e Programs				
DMin					
Other Prof Dr					
PhD/ThD					
Total					
Additional Que	estions:	•			
Number of new	enrollees this fall in MDiv and MA programs that do not have a baccalau	reate de	gree		
Number of new	enrollees this fall in DMin program that do not have an MDiv degree				
Form Commen	nts				



Asian or Pacific Islander

White Non-Hispanic

Hispanic


Multiracial

Not Available

Total

	Commis	SIOH OH ACC	rediting						SUR	VEY YEAR	2022-2023
Form CF-1: Co	-	_	and Gender								
School:											
Respondent:					Email:						
Title:					Phone:						
			Mas	ster's Degree Prog	rams			Doc	toral Degree Progr	ams	
		MDiv	MA (prof)	MA (acad)	MA (both)	ThM/MTI	h/STM	DMin	Other Prof Dr	PhD/ThD	Total
Male											
Visa or Nonresident Al	ien										
Black Non-Hispanic											
American Indian, Alask or Inuit	can Native										
Asian or Pacific Islande	er										
Hispanic											
White Non-Hispanic											
Multiracial											
Not Available											
Total											
Female											
Visa or Nonresident Al	ien										
Black Non-Hispanic											
American Indian, Alask or Inuit	can Native										

LEGEND: Approved degree Degree not reviewed/approved Auto calculated field



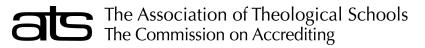
Form CF-1: Co	ompletion	s by Race	and Gender								
Most recently comp											
School:											
Respondent:					Email:						
Title:					Phone:						
			Mas	ter's Degree Progr	rams			Doc	toral Degree Progr	ams	
		MDiv	MA (prof)	MA (acad)	MA (both)	ThM/MT	h/STM	DMin	Other Prof Dr	PhD/ThD	Total
Other											
Visa or Nonresident A	Alien										
Black Non-Hispanic											
American Indian, Alas or Inuit	skan Native										
Asian or Pacific Islan	der										
Hispanic											
White Non-Hispanic											
Multiracial											
Not Available											
Total											
All											
Visa or Nonresident A	Alien										
Black Non-Hispanic											
American Indian, Alas or Inuit	skan Native										
Asian or Pacific Islan	der										
Hispanic											
White Non-Hispanic											
Multiracial											
Not Available											
Total											
	•										

LEGEND:

Form Comments

Approved degree

Degree not reviewed/approved




Form CF-2:	Completion	ns by Time a	and Gender								
Most recently	completed Acad	emic Year									
School:											
Respondent:					ı	Email:					
Title:					ı	Phone:					
			Mas	ster's Degree Progr	rams			Doc	toral Degree Prog	rams	
		MDIV	MAPROF	MAACAD	MAB	OTH S1	ГМТНМ	DMIN	OPROFDR	PHDTHD	Total
Male					•	<u> </u>					
<2 years											
2 to < 3years											
3 to < 4years											
4 to < 5years											
5 to < 6years											
6+ years											
Total											
Female											
<2 years											
2 to < 3years											
3 to < 4years											
4 to < 5years											
5 to < 6years											
6+ years											
Total											

LEGEND: A

Approved degree

Degree not reviewed/approved



Form CF-2:	Form CF-2: Completions by Time and Gender										
Most recently co	ompleted Acade	emic Year									
School:											
Respondent:					Er	mail:					
Title:					Pł	none:					
			Mas	ter's Degree Progr	ams			Doc	toral Degree Progr	ams	
		MDIV	MAPROF	MAACAD	MABO	TH STM	ТНМ	DMIN	OPROFDR	PHDTHD	Total
Other					'						
<2 years											
2 to < 3years											
3 to < 4years											
4 to < 5years											
5 to < 6years											
6+ years											
Total											
All											
<2 years											
2 to < 3years											
3 to < 4years											
4 to < 5years											
5 to < 6years											
6+ years											
Total											
Form Comments											

LEGEND:

Approved degree


Degree not reviewed/approved

Form CF-3:	Completion	ns by Placei	ment and G	ender							
School:											
Respondent:					Email:						
Title:					Phone:						
			Mas	ster's Degree Progr	rams			Doc	toral Degree Progr	ams	Total
		MDIV	MAPROF	MAACAD	MABOTH	STMT	ГНМ	DMIN	OPROFDR	PHDTHD	1
Male											
Vocational placer	ment										
Non-vocational pl	lacement										
Further study											
Seeking placeme	nt										
Other											
Unknown											
Total											
Female											
Vocational placer	ment										
Non-vocational pl	lacement										
Further study											
Seeking placeme	nt										
Other											
Unknown											
Total											

LEGEND:

Approved degree

Degree not reviewed/approved




Form CF-3:	Completion	s by Place	ment and G	ender							
School:											
Respondent:					Email:						
Title:					Phone:						
					•						
			Mas	ster's Degree Prog	rams			Doo	toral Degree Progr	ams	Total
		MDIV	MAPROF	MAACAD	MABOTH	STMT	ΉΜ	DMIN	OPROFDR	PHDTHD	
Other											<u>'</u>
Vocational placer	nent										
Non-vocational pl	acement										
Further study											
Seeking placeme	nt										
Other											
Unknown											
Total											
All			'				<u> </u>				1
Vocational placer	nent										
Non-vocational pl	acement										
Further study											
Seeking placeme	nt										
Other											
Unknown											
Total											
Form Comments							·				

LEGEND:

Approved degree

Degree not reviewed/approved

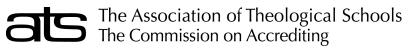


				/IX V L I I	LAIN 20	ZZ-ZUZ3
Form CF-	4: Graduation Rates by Degree Program					
School:						
Respondent:		Email:				
Title:		Phone:				
				Number Entered	Number Graduated	Graduation Rate
1. Master of Di	ivinity Degree Program					
For students	s who entered this program 6 years ago this fall					
2. Master of Ar	rts (professional) Degree Programs		•			
For students	s who entered this program 4 years ago this fall					
3. Master of Ar	rts (academic) Degree Programs		•			
For students	s who entered this program 4 years ago this fall					
4. Master of Ar	rts (both professional and academic) Degree Programs					
For students	s who entered this program 4 years ago this fall					
5. Master of Th	neology (Master of Sacred Theology) Degree Program					
For students	s who entered this program 2 years ago this fall					
6. Doctor of Mi	inistry Degree Program				•	
For students	s who entered this program 6 years ago this fall					
7. Other Profes	ssional Doctorate Programs					
For students	s who entered this program 6 years ago this fall					
8. Doctor of Ph	nilosophy or Doctor of Theology Degree Programs					
For students	s who entered this program 8 years ago this fall					
Form Commer	nts					

LEGEND:


Approved degree

Degree not reviewed/approved



3 TOTAL


Form DF-1:	Development Data				
Most recently c	completed Fiscal Year				
School:					
Respondent:		Email:			
Title:		Phone:			
	ED DETAILS ABOUT GIFTS REPORTED IN PART II IOUNTS MUST BE INCLUDED IN PART II)				
A Alumni Giving (both Current	for All Purposes Operations and Capital and Endowment Purposes)				Number of Alumni
1 Number	of alumni on record at beginning of current academic year (Living alumni for whon	n you have a good ac	ldress)		
2 Number	of alumni solicited				
3 Number	of alumni donors				
B Alumni Giving	for Current Operations Only				Number of Alumni
1 Number	of alumni solicited				
2 Number	of alumni donors				
C Giving of \$5,0	00 or More from Individuals			Number of	
(Individuals co	ontributing total gifts of \$5,000 or more for current operations or capital purposes)			Donors	Amount
1 Number	of living individuals				
2 Bequests	s				



Earm	DE 1.	Davalanment Data			
		Development Data			
School		ompleted Fiscal Year			
Respor			Email:		
	ident:				
Title:			Phone:		
D Dir	ect Giving f	from Governing Board Members			ber of nors Amount
1	Members	s of the governing board (current, honorary, foundation,	and emeritus - but not advisory board) direct	y contributing gifts for:	
	a Curr	ent Operations			
	b Capi	ital Purposes			
	c TOT	AL			
	d Perc	ent			
E Fu	rther Detail	Regarding Alumni Giving		Num G	ber of ifts Amount
1	Current C	Operations			
2	Capital P	Purposes			
(Amoun	nts should e	qual PART II A and B, lines 11 and 16, Column A)			
F Fa	culty and St	taff Giving for all Purposes			ber of ifts Amount
1	Gifts from	n faculty			
2	Gifts from	n staff			
3	Percenta	ge of faculty and staff members contributing			
Form C	omments				

Form DF-1:	Development Data		
Most recently co	ompleted Fiscal Year		
School:			
Respondent:		Email:	
Title:		Phone:	

PART II -	SUMMARY OF ALL GIFT INCOME (CASH, SECURITIES, PROPERT	Y, PRODUCTS)						
		INDIVI	DUALS		C	RGANIZATION			
		Alumni/ae	Other Indiv. (incl. parents)	Foundations	Corporations	Religious Organizations	Fundraising Consortia	Other Organizations	TOTAL COLUMNS
Line	Donor Purposes	(A)	(B)	(C)	(D)	(E)	(F)	(G)	A-G
A. Gifts	for Current Operations								
1	Unrestricted								
2	Academic Divisions								
3	Faculty and Staff								
4	Research								
5	Public Services								
6	Library								
7	Operations and Plant Maintenance								
8	Student Financial Aid								
9	Other Restricted								
10	Total Current Operations Restricted (lines 2-9)								
11	Total for Current Operations (lines 1 + 10)								
B. Gifts	for Capital Purpose								
12	Property, Buildings and Equipment								
13	Endow. and Sim. Funds: Unrestricted Income								
14	Endow. and Sim. Funds: Restricted Income								
15	Loan Funds								
16	Total - Capital and Endowment Purposes (lines 12-15)								
17	GRAND TOTAL (lines 11 + 16)								




Form EF-1:	Form EF-1: Enrollment by Race and Gender							
Fall Data for Current Academic Year								
School:								
Respondent:		Email:						
Title:		Phone:						

	Master's Degree Programs			Doo	toral Degree Progr	ams	Non-Degree			
	MDiv	MA (prof)	MA (acad)	MA (both)	ThM/MTh/STM	DMin	Other Prof Dr	PhD/ThD	Programs	Total
Male										
Visa										
Black										
Nat Am										
Asian										
Hispanic										
White										
Multiracial										
Not Available										
Total										
Female										
Visa										
Black										
Nat Am										
Asian										
Hispanic										
White										
Multiracial										
Not Available										
Total										

LEGEND:

Approved degree

Degree not reviewed/approved



Form EF-1:	Enrollment	hy Paca an	d Gender									
Fall Data for Cu			iu Geriuei									
		C Teal										
School:						T		I				
Respondent:						Email:						
Title:						Phone:						
		Mas	ster's Degree Prog	rame				Doc	ctoral Degree Progr	ams	Non-Degree	
	MDiv	MA (prof)	MA (acad)	MA (both)	ThM/N	//Th/STM	DMi		Other Prof Dr	PhD/ThD	Programs	Total
Other												
Visa												
Black												
Nat Am												
Asian												
Hispanic												
White												
Multiracial												
Not Available												
Total												
All												
Visa												
Black												
Nat Am												
Asian												
Hispanic												
White												
Multiracial												
Not Available												
Total												
Credit Hrs												
FTE												
		1	1	1	<u> </u>				1			1
Form Comments												

Degree not reviewed/approved

Auto calculated field

Approved degree


LEGEND:

Form EF-3: Enrollment by Denomination						
Fall Data for Current Academic Year						
School:						
Respondent:		Email:				
Title:		Phone:				
Please be sure EF-1, Enrollment (Race and Gender) form is completed before completing this form.						

Please be sure EF-1, Enrollment (Race and Gender) form is completed before completing this form.							
Denomination	Line Number	MDiv	MA	All Others	Total		
Adventist Bodies							
Advent Christian Church	10						
Seventh-day Adventist	20						
Anglican							
Anglican Church of Canada	30						
Episcopal Church	40						
Reformed Episcopal Church	50						
Anglican, Other	60						
Associated Gospel Churches of Canada	70						
Baptist							
American Baptist Churches USA	80						
Baptist	90						
Baptist Convention of Ontario and Quebec	100						
Baptist General Association of Virginia	110						
Baptist General Convention of Texas	120						
Baptist Missionary Association of America	130						
Baptist State Convention of North Carolina	140						
Canadian Baptists of Atlantic Canada	150						
Canadian Baptists of Western Canada	160						
Canadian National Baptist Convention	170						
Convention of Atlantic Baptist Churches	180						
Converge Worldwide	190						
Cooperative Baptist Fellowship	200						
Fellowship of Evangelical Baptist Churches in Canada	210						
General Association of General Baptists	220						
General Association of Regular Baptist Churches	230						
General Baptist State Convention of North Carolina	240						
Independent Baptist	250						
National Baptist Convention	260						
North American Baptist Conference	270						
Progressive National Baptist Convention	280						
Seventh Day Baptist General Conference	290						
Southern Baptist Convention	300						
Union d'Eglises Baptistes Francaises au Canada	310						
Venture Church Network	320						
Baptist, Other	330						


Form EF-3: Enrollment by Denomination						
Fall Data for Current Academic Year						
School:						
Respondent:		Email:				
Title:		Phone:				
Please be sure EF-1, Enrollment (Race and Gender) form is completed before completing this form.						

Please be sure EF-1, Enrollment (Race and Gender) form is completed before completing this form.							
Denomination	Line Number	MDiv	MA	All Others	Total		
Brethren				7 0			
Brethren Church (Ashland, Ohio)	340						
Brethren in Christ Church	350						
Christian Brethren (Plymouth Brethren)	360						
Church of the Brethren	370						
Fellowship of Grace Brethren Churches	380						
Brethren, Other	390						
Buddhist	400						
Catholic	1						
Byzantine Catholic	410						
Roman Catholic	420						
Catholic, Other	430						
Christian and Missionary Alliance	440						
Church of God (Anderson, Indiana)	450						
Church of the Nazarene	460						
Churches of Christ-Christian Churches							
Christian Church (Disciples of Christ)	470						
Christian Churches and Churches of Christ	480						
Churches of Christ	490						
Churches of Christ-Christian Churches, Other	500						
Churches of God, General Conference							
Church of God in Western Canada	510						
Churches of God, General Conference	520						
Evangelical Church in Canada	530						
Evangelical Congregational Church	540						
Evangelical Covenant Church	550						
Evangelical Formosan Church	560						
Evangelical Free Church of America	570						
Evangelical Free Church of Canada	580						
Inter/Multidenominational	590						
Jewish	600						
Korean Evangelical Holiness Church	610						
Lutheran							
Augsburg Lutheran Churches	620						
Canadian Association of Lutheran Congregations	630						
Evangelical Lutheran Church in America	640						




Form EF-3: Enrollment by Denomination					
Fall Data for Current Academic Year					
School:					
Respondent:		Email:			
Title:		Phone:			
Please be sure EF-1, Enrollment (Race and Gender) form is completed before completing this form.					

Denomination	Line Number	MDiv	MA	All Others	Total
Evangelical Lutheran Church in Canada	650				
Lutheran Church-Canada	660				
Lutheran Church-Missouri Synod	670				
Lutheran Congregations in Mission for Christ	680				
North American Lutheran Church	690				
Wisconsin Evangelical Lutheran Synod	700				
Lutheran, Other	710				
Mennonite					
Conference of Mennonites	720				
Mennonite Brethren Church in North America	730				
Mennonite Church Canada	740				
Mennonite Church USA	750				
Mennonite, Other	760				
Methodist					
African Methodist Episcopal	770				
African Methodist Episcopal Zion	780				
Christian Methodist Episcopal	790				
Free Methodist Church	800				
Independent Methodist	810				
Korean Methodist Church in America	820				
United Methodist Church	830				
Wesleyan Church	840				
Methodist, Other	850				
Missionary Church in Canada	860				
Moravian Church in North America	870				
Muslim	880				
National Association of Congregational Christian Churches	890				
Nondenominational	900				
Orthodox					
Antiochian Orthodox Christian Archdiocese of North America	910				
Greek Orthodox Archdiocese of America	920				
Orthodox Church in America	930				
Ukrainian Orthodox Church of the USA	940				
Orthodox, Other	950				



Form EF-3: Enrollment by Denomination						
Fall Data for Current Academic Year						
School:						
Respondent:		Email:				
Title:		Phone:				
Please be sure EF-1, Enrollment (Race and Gender) form is completed before completing this form.						


omination	Line Number	MDiv	MA	All Others	Total
Assemblies of God	960			7 III Cuitore	
Church of God (Cleveland, Tennessee)	970				
Church of God in Christ	980				
Foursquare Gospel Church	990				
Pentecostal Assemblies of Canada	1000				
United Pentecostal Church International	1010				
Pentecostal, Other	1020				
resbyterian					
Associate Reformed Presbyterian Church	1030			T	
Cumberland Presbyterian Church	1040				
ECO: A Covenant Order of Evangelical Presbyterians	1050				
Evangelical Presbyterian Church	1060				
General Assembly of World Presbyterian Church	1070				
Korean American Presbyterian Church	1080				
Korean Presbyterian Church Abroad	1090				
Korean Presbyterian Church in America (Kosin)	1100				
Orthodox Presbyterian	1110				
Presbyterian Church (U.S.A.)	1120				
Presbyterian Church in America	1130				
Presbyterian Church in Canada	1140				
Presbyterian Church International	1150				
Reformed Presbyterian	1160				
Presbyterian, Other	1170				
eformed			<u> </u>		
Canadian Reformed Churches	1180				
Christian Reformed Church	1190				
Heritage Reformed Congregations (USA and Canada)	1200				
Reformed Church in America	1210				
Reformed Church in Canada	1220				
Reformed, Other	1230				
eligious Society of Friends					
Friends, Quaker	1240				
Religious Society of Friends	1250				
Religious Society of Friends, Other	1260				
alvation Army	1270				



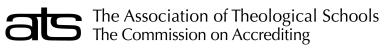
Form EF-3: Enrollment by Denomination							
Fall Data for Current Academic Year							
School:							
Respondent:		Email:					
Title:		Phone:					
Please be sure EF-1, Enrollment (Race and Gender) form is completed before completing this form.							

Denomination	Line Number	MDiv	MA	All Others	Total
General Church of New Jerusalem	1280				
Swedenborgian Church, General Convention	1290				
Unitarian Universalist	1300				
United Church of Canada	1310				
United Church of Christ	1320				
Other	1330				
TOTAL (Lines 1 - 1330)	1340				


Form Comments			



			SURVET	IEAR	2022-2023
	4: Previous Year Enrollment				
	y completed Academic Year				
School:		T	ı		
Respondent:		Email:			
Title:		Phone:			
Degree Progra	ms				Unduplicated Total
Master of Divini	ty				
MDIV					
Master of Arts					
MAPROF / MAA	ACAD / MABOTH				
Master of Theol	ogy (Master of Sacred Theology)				
STMTHM					
Doctor of Minist	ry				
DMIN					
Other Profession	nal Doctoral Degrees				
OPROFDR					
Doctor of Philos	sophy or Doctor of Theology				
PHDTHD					
Non-Degree Pro	ograms				
NONDG					
Total					
Form Commer	uts				



	5: Enrollment at Additional	Locations and in Onl	ine Cou	ırses		
Fall Data for	Current Academic Year					
School:						
Respondent:		Email	:			
Title:		Phone	e:			
PART A ENRO	LLMENT AT ADDITIONAL LOCATIONS (E	EXTENSION SITES)				
1 How many fourth of a	students this fall* are enrolled at additional degree?	locations (extension sites) that offer	er less than	one-		
2 Complete	this section for all additional locations (exter	osion sites) that offer one-fourth or	more of a c	learee		
2 complete	inio dedicir for an additional legations (exter				Dti	D
N	Name of Additional Location	Site Location	# of Students		Portion of Any Can Complete	
(e.g	g. Orlando Center or Indy Site)	(City, State/Prov.)	this Fall*	25% - 49%	50% - 99%	100%
1 Do you offo (instructor	er any online courses where at least half of and students are not in the same room)? se skip the rest of this form. If yes, please co	the instruction is delivered from a c	distance			Yes/No
2 Do the nur	nber of online courses you offer constitute a	at least half of any degree?				Yes/No
3 Do you us	e a learning management system (LMS) ar	nd/or video conferencing?				Yes/No
a If yo	ou use an LMS, please list here which one (e.g., Moodle, Canvas, Blackboard)	:			
b If yo	ou use a video conferencing, please list here	e which one (e.g., Zoom):				
4 How many	different online courses do you have scheo	duled this fall?				
5 How many	different students are enrolled in online cou	urses for credit this fall?				
here should also	ses (distance education) do not count any stobe included in other enrollment forms. If the best estimate as to how many students will	ne enrollment period for one or mor	e online co			
Form Commen	ts					



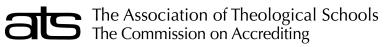
Total Liabilities and Net Assets (Lines 10 and 24 MUST equal)

24

	CONTE		. 1011 1010			
Form	FF-1: Financial Data					
Most re	cently completed Fiscal Year					
School:						
Respondent: Email:						
Title:	Phone:					
Please se	elect the choice that best represents your institution.		Independent			
			Related to a Larger University			
Section 1	- Statement of Financial Position (Independent Schools)					
Line	ASSETS:					
1	Cash and equivalents					
2	Student accounts receivable, net of allowance					
3	Other receivables, net of allowance					
4	Contributions receivable					
5	Short-term investments					
6	Deferred charges, prepaid expenditures and inventories					
7	Notes receivable, net of allowance					
8	Property, plant and equipment, net					
9	Investments held for long-term purposes					
10	Total Assets (Lines 10 and 24 MUST equal)					
Line	LIABILITIES:					
11	Accounts payable					
12	Accrued expenditures					
13	Deferred revenue					
14	Student deposits					
15	Notes payable					
16	Annuity obligation					
17	Grants refundable					
18	Long-term debt					
19	Total Liabilities					
Line	NET ASSETS:					
20	Without donor restrictions					
21	With donor restrictions - by time or purpose					
22	With donor restrictions - in perpetuity					
23	Total Net Assets (Form 2B, Line 16 Col D)					

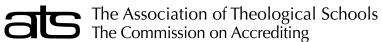
Section 1.U Statement of Financial Position (Theological Schools Integrally Related to larger Institutions)											
PART A - CLARIFYING QUESTIONS REGARDING TOTAL E&G EXPENDITURES AND REVENUES											
Line	Clarifying Questions	Yes / No	Amount								
1	Is the institution part of a complex, are any costs for the operation of central administration included in this report?										
2	If the above answer is "NO", then a prorated estimate must be made of general costs of the larger institution charged to the theological school										
3	Is the institution part of a complex, are any services provided by the central administration the benefit of which is not included in this report?										
PART B	- ASSETS AND LIABILITIES										
Line	Asset for the theological school:										
4	Contributions receivable										
5	Short-term investments										
8	Property, plant and equipment, net										
9	Investments held for long-term purposes										
Line	Liabilities designated as the responsibility of the theological school:										
15	Notes Payable										
16	Annuity obligation										
17	Accounts Payable & other liabilities										
18	Long-term debt										

				0	OIXVET TI	_/\\\	2022-2023
Form	FF-1: Financial Data						
Most re	cently completed Fiscal Year						
School:							
Respond	dent:	1	Email:				
Title:		ı	Phone:				
Section 2	2 - Statement of Activities (All Schools)						
PART A	- REVENUES, GAINS AND OTHER SUPPORT						
Line	Revenues, gains and other support	Without Donor Restrictions (A)	Re	h Donor strictions e/Purpose) (B)	With Dono Restriction (In Perpetui (C)	s	Total (D)
1	Tuition and Fees						
2							
3	Govt. Grants, Contracts, & Appropriations					_	
4	Contributions from Religious Orgs.						
5	Contributions from other Orgs. & Indivs.						
6	Value of Contributed Services						
7	Investment Income						
8	Net Realized Gains on Long-Term Investments					_	
9	Net Unrealized Appreciation (Depreciation)						
10	Other Sources						
11	Auxiliary Enterprises						
12	NA ABAMA						
13	Net Assets Released from Restrictions						
PARIB	- EXPENDITURES AND LOSSES		1000	h. D	With David		
Line	Expenditures and losses	Without Donor Restrictions (A)	Re	h Donor strictions e/Purpose) (B)	With Dono Restriction (In Perpetui (C)	s	Total (D)
1	Instruction						
2	Research						
3	Public Service						
4	Library						
5	Academic Support						
6	Student Services						
7	Admissions						
8	Institutional Support						
9	Operation and Maintenance of Plant						
10	Scholarships and Fellowships						
11	Auxiliary Enterprises						
12	Total expenditures and losses						
13	Change in net assets						
14	Net assets, beginning of year (P/Y line 16)						
15	Other changes to net assets (enter comment)						
16	Not assets and of year						




Form	FF-1: Financial Data					
Most re	cently completed Fiscal Year					
School:						
Respond	ent:		Email:			
Title:			Phone:			
17	What is the estimated cost of deferred maintenance for you	r school's physica	l plant?			
	Is this estimate based on a facilities study?					What Year was the study completed?
Section 3	- IT (All Schools)					
1	Hardware/software costs:	Purchase		Lease	Provided by larger entity	Total
	Annual amount spent for hardware					
	Annual amount spent for software					
	Annual amount spent on licensing					
	Total Hardware/software costs					
2	IT Staffing costs:	Personnel	Co	nsultants	Provided by larger entity	Total
	Annual expenditures for IT personnel					
3	IT costs by category:	General infrastructure	Ins	struction	Distance education	Total
	Annual expenditures for IT personnel, hardware, software, and licensing					

Form Comments




Endowment, end of year


	O		5	URVEY YEAR	2022-2023
Form FF-2	2: Additional Financial Data				
Most recentl	y completed Fiscal Year				
School:					
Respondent:		Email:			
Title:		Phone:			
Section 4 - Ad	ditional Financial Information				
1 Net Assets	s Released - by Source and Purpose				
Net Assets	s Released - With Donor Restrictions - Gifts Released to Support Opera	ations			
Net Assets	s Released - With Donor Restrictions - Gifts Released to Support Debt	Retiremen	t or Release	d and Capitalized	
for Fixed A	Assets				
Net Assets Purposes	s Released - With Donor Restrictions - Return from Investments Releas	ed for Unr	estricted Ope	erating and Capital	
Net Assets Restricted	s Released - With Donor Restrictions in Perpetuity - Net Assets Releas Purposes	ed for Unr	estricted and	Temporarily	
Net Assets	s Released - Other Sources, Unrestricted Purposes				
Total*					
*Total amount	should equal to Finance 1, Section 2, Part A, Column A, Row 13)				
				With Donor Restrictions	With Donor Restrictions
2 Composition	on of Restricted Net Assets			(Time/Purpose)	(in Perpetuity)
Restricted	for Operations and Programs				
Restricted	for Scholarship				
Restricted	for Debt Service				
Restricted	for Fixed Assets				
Restricted	for Other				
Total					
3 Changes i	n Endowment Net Assets				
Endowme	nt, beginning of year				
Contributio	ons				
Markets ga	ains (losses)				
Appropriat	ted for Operations				
Other					




				JOI (V E 1 1 E / (IN ZUZZ-ZUZJ			
Form FF-2: Additional Financial Data								
y completed Fiscal Year								
			Email:					
			Phone:					
			<u>.</u>					
venue and Scholarship Aid	Masters	DMin.	ThD/PhD	Other	Total			
tion and fees revenue *								
ip expense **								
n								
Total should equal Finance 1, Sexpense Total should equal Finan	ection 2, Part A, Lindoce 1, Section 2, Pa	e 1, Column A rt B, Line 10						
ice Payments - by Purpose		Fixed Assets	Operations	Other	Total			
ce - principal								
ce - interest								
ng Costs								
ent office								
office								
Total								
nts								
i (venue and Scholarship Aid ion and fees revenue * p expense ** Total should equal Finance 1, Sexpense Total should equal Finar ce Payments - by Purpose ce - principal ce - interest g Costs ent office	venue and Scholarship Aid Masters ion and fees revenue * p expense ** Total should equal Finance 1, Section 2, Part A, Linexpense Total should equal Finance 1, Section 2, Pa ce Payments - by Purpose ce - principal ce - interest g Costs ent office	venue and Scholarship Aid Masters DMin. venue and Scholarship Aid Masters DMin. ion and fees revenue * p expense ** n Total should equal Finance 1, Section 2, Part A, Line 1, Column A expense Total should equal Finance 1, Section 2, Part B, Line 10 ce Payments - by Purpose Fixed Assets ce - principal ce - interest g Costs ent office office	2: Additional Financial Data y completed Fiscal Year Email: Phone:	2: Additional Financial Data y completed Fiscal Year Email:			




		Ŭ		3	OKVEI	IEAR	2022-2023
Fo	rm IC-1	: Institutional Characteristics					
Fal	Data for	Current Academic Year					
Sch	ool:						
Res	pondent:	En	nail:				
Title):	Ph	none:				
PAF	T A - INST	TITUTIONAL CHARACTERISTICS					
1		institution changed the denomination or denominations to which it is formallice, financial support, or other formal relationship?	ly relate	d by			
		institution changed the denomination or denominations to which it is formallice, financial support, or other formal relationship?	ly relate	d by			Yes/No
	This inform	nation is used for the ATS Directory, Bulletin PART 4.					
	Denomina	ation				Prima	ary
	Г				T		
2		rimary race/ethnicity of students enrolled changed since last reporting perion the race/ethnicity list:	d? If Y	ES, please			Yes/No
	Race/Ethn	nicity			Primary		ary
	Visa or No	onresident Alien					
	Black Non-	n-Hispanic					
	American	Indian, Alaskan Native or Inuit					
	Asian or P	Pacific Islander					
	Hispanic						
	White Non	n-Hispanic					
	Multiracial						
	Not Availa	ble					
PAF	T B - ACC	REDITATION INFORMATION					
1		institution changed accredited status with any agency other than ATS since YES, please describe:	the las	t reporting			Yes/No
	D	Startfort of the three forest and the same of the start o	-1- : -	"(I - I) (Ī		V/51
2		rinstitution (whether free-standing or embedded; U.S. or Canadian) particip (federally guaranteed student loans) from the U.S. Department of Education					Yes/No
а		you list the Commission on Accrediting of ATS as your recognized (primary th the U.S. Department of Education?	y) "gatel	keeper"			Yes/No
	NOTE: The	eological schools embedded in a larger institution cannot list the Commission	on on A	ccrediting of	ATS as its	gatekeepe	er
b	academic	d regardless of which agency you list as your gatekeeper, At any time during year, has your institution received notification from the U.S. Department of to comply with its Title IV responsibilities?					Yes/No




_			1 EAR 2022-2023
		1: Institutional Characteristics	
Fa	II Data for	r Current Academic Year	
Sch	nool:		
Res	spondent:	Email:	
Titl	e:	Phone:	
PA	RT C - STUI	DENT CHARGES FOR ACADEMIC YEAR	
1	Report bel	Formula of the full-time tuition charges for an in-country/resident and an out-of-country/nonresident MDiv student of period academic year. (DO NOT INCLUDE ROOM AND BOARD CHARGES.)	while doing course work for
	NOTE: If y assistance	you charge a per-hour rate, or have trouble calculating Academic Year tuition, please use the worksheet in e.	cluded in the instructions for
2		elow the full-time tuition charges for an in-country/resident and an out-of-country/nonresident ThD or PhD stare offered, record figures for the PhD. (DO NOT INCLUDE ROOM AND BOARD CHARGES.)	tudent. If both the ThD and
	NOTE: If y assistance	you charge a per-hour rate, or have trouble calculating Academic Year tuition, please use the worksheet in e.	cluded in the instructions for
3	Report bel	low the total cost of the DMin program as if it were completed by the student within 3 years.	
	Degree Pro	rogram	Total
	In-Country	у	
	_		
PA	RT D - CATA	ALOG AND STATEMENT OF EDUCATIONAL EFFECTIVENESS	
1	Electronic	Course Catalog Web Address:	
2	Statement	t of Educational Effectiveness Address:	
For	m Commen	nts	



_					JKVET TEAK	2022-2023
		1: Library Information				
Mos	t recent	y completed Fiscal Year				
Scho	ol:					
Resp	ondent:		Email:			
Title:			Phone:			
PAR1	ΓA - LIBF	RARY CHARACTERISTICS				
[]	Check he	ere if you do not want ATS to forward a copy of this information to the A Il Records Reports	merican The	eological Libr	ary Association (ATL	A) for the
1	Which of	the following most accurately describes your institution's library?				
	[] a	An independent library chiefly serving your institution				
	[] b	A department or departmental branch library within a larger university of	or college lib	rary system		
]] Numbers in following sections will represent the entire university or	college libra	ry system, in	cluding the theologic	cal component
	[] c	A library integrated with a larger university or college library system				
	[] Numbers in following sections will represent the entire university or	college libra	ry system, in	cluding the theologic	cal component
	[] d	A part of a library system jointly administered and/or funded by more the	nan one edu	cational insti	tution.	
	If shared	, please specify institution(s). Please explain.				
2	Is vour li	prary the primary source of support on your campus for:				
_	-	on Technology				Yes/No
		c Reserves				Yes/No
		ual/Media Services				Yes/No
3		library of your institution have consortial arrangements for providing libother institutions?	rary service	s with one		Yes/No
	If yes, plo	ease identify the institutions:				
	If Yes, pl	ease identify the consortia/um and briefly describe the arrangement:				
	[]	formal or informal consortia for the purchase of electronic resources				
	[]	shared catalogs or cataloging				
	[]	state, regional, or national associations				
	[]	reciprocal borrowing arrangements				
	[]	Other, please briefly specify				
4	Does you	ur institution have one or more distance education program(s) or extens	ion site(s)?			Yes/No
	If yes, plo	ease answer the following:			1	
	а	Does your institution have a library facility at your extension site(s)?				Yes/No
	b	Do you provide access to electronic resources from your main library?				Yes/No
	С	Do you deliver materials from your main library to your distance studen	ts?			Yes/No
	d	Do you have a written agreement for library services with one or more whom?	institutions?	If so, with		Yes/No




						<i></i>		5	UKV	YEY YEAR	. 20	122-2023
			rary Informat									
Мо	st recen	tly comp	leted Fiscal Year	•								
Sch												
Res	pondent:	:					Email:					
Title	e :						Phone:					
PAR	RT B - THI	E LIBRARY	AS PLACE									
1	When we		ding(s) in which the r	main libra	ry is locate	d built and subsequer	ntly renovated	d? Please l	oriefly	describe. If pos	sible,	indicate
		- p			f Latest							_
	Library 1		Year Built	Reno	vation	Brief	Description of	of Renova	ation		Am	ount Spent
	Library 2											
	Library 3											
	Library	,										
2	Do you ι	use offsite s	storage/shelving?									Yes/No
	If yes, th	en report										
	а	percentag	e of total library colle	ction								
	b	total numb	er of volumes offsite									
	С	other, plea	ase briefly describe									
3	What oth	ner spaces	or services are offere	ed and/or	housed in	vour library?						
	[]	faculty offi				, ,						
	[]		or class rooms									
	[]	Café or co										
	[]	group stud	dy rooms									
	[]	computer	labs									
	[]	information	n commons									
	[]	writing tuto	or									
	[]	Other, plea	ase briefly describe									
PAF	RT C - LIE	BRARY US	E DATA									
	Line	Library Us	e							Library U	se Fis	scal Year
	1	Circulation	Transactions									
	2	Inter-librar	y Lending, Number o	of Items S	ent							
	3	Inter-librar	y Borrowing, Numbe	r of Items	Received							
	4	Number of	f Presentations to Gre	oups								
	5	Participan	ts in Group Presenta	tions								
	6	Reference	Transactions									
									[]	Actual Count		
									[]	Sampling		
									[]	Other Special	Situat	tion



6

Total Library Staff Compensation (Lines 1-3)

						3011	_ '			LULL-LULJ
		I: Library Information								
Most re	centl	y completed Fiscal Year								
School:										
Respond	lent:				Email:					
Title:					Phone:					
PART D	COLL	ECTION GROWTH AND HOLDING	S FOR FISCAL Y	EAR						
Line	Item		Prior Year Net Holdings (A)	Purchased Items Added (B)	Gifts Adde (C)	td Items Deleted	,	Adjustment (E)	ts	Current Year Holdings (F)
1	Printe	ed Books (Volumes)								
2	Printe	ed (Bound) Periodical Volumes								
3	Curre Subse	ent Print Periodicals Received (i.e. criptions)								
4	Micro	forms								
5	Music	Scores								
6	Manu	scripts and Archives								
7	Other	Non-book physical items								
	*Adju	stments: Comments								
	**Mar	nuscripts and Archives: Select Unit	of Measure					[]	Iter	ms
								[]	Lin	ear Feet
PART E	PER	SONNEL AND SALARY DATA FO	OR FISCAL YEAR	R REPORT PERI	IOD					
Line						Staff FTE		Total	Со	mpensation
1	Exem	pt staff (salaried)								
2	Non-e	exempt staff (hourly)								
3	Stude	ent Staff								
4	Contr	ibuted Services								
5	Total	Library Staff FTE (Lines 1-4)								



12

13

14


Total Computer Services (excluding line 8)

TOTAL LIBRARY EXPENDITURES (Lines 8-13)

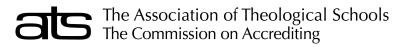
Total Other Expenses

	<u> </u>		3011 VL 1 1 LAN 2022-2023
Form	LF-1: Library Information		
Most re	cently completed Fiscal Year		
School:			
Respond	lent:	Email:	
Title:		Phone:	
PART F -	FINANCIAL SUMMARY FOR THE FISCAL YEAR REPORT PERIOD		
Line	Category		Expenditures Fiscal Yea
1	Total for printed books		
2	Total for Current print periodical subscriptions		
3	Total for Microforms		
4	Total for Music Scores		
5	Total for Manuscripts and Archives		
6	Total for Non-book physical items		
7	Total for Electronic Resources for Collections		
8	Total for Collection Expenditures		
9	Total for Preservation and Binding		
10	Total for Library Staff Compensation (Part E, Line 6, Col. B)		
11	Total for Library Staff Development		

Form Comments		



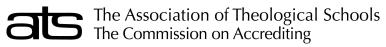
									`	,	
			Full-time Fa	culty and S	elected	Adn	ninistr	ators			
Fall data for the	ne Curre	nt Acac	lemic Year								
School:											
Respondent:						Email	:				
Title:						Phon	e:				
							·				
Contact Informa	ntion										
Name (Last, First								Eccl Title	<u> </u>		
Email				Business Telephone, Ext				Business			
Administrative/F	Faculty Po	sition			Personal A	ttribu	tes				
Admin. Title					Race/Ethnic	city		Denomin	ation		
Faculty Title											
Faculty Rank			Tenure	%Teach	Gende	er	Y	ЭВ	Orda	ained	MDiv or Equiv
Position Codes					Degrees E	arned					
Admin Positions			Teaching Fields		Degree		Source				Year
Comments											
Contact Informa	ntion										
Name (Last, First								Eccl Title			
Email				Business Telephone, Ext				Business			
Administrative/l	aculty Po	sition			Personal A	ttribu	tes				
Admin. Title					Race/Ethnic	city		Denomin	ation		
Faculty Title											
Faculty Rank	•		Tenure	%Teach	Gende	er	Y	ОВ	Orda	ained	MDiv or Equiv
Position Codes					Degrees E	arned					
Admin Positions			Teaching Fields		Degree		Source				Year
Comments											



Fo	Form PF-2: PART-TIME PERSONNEL											
Es	Estimate for Full Academic Year											
Scl	hool:											
Re	spondent:		Email:									
Titl	le:		Phone:									
1		e faculty applicable? se skip the rest of this form. If yes, please continue.			Yes/No							
2	Total Num	ber of Part-Time Faculty										
	(a) those w (b) those to Do Not cou	combined total of: who teach on a part-time basis during the year, eaching full-time for only part of the year. unt full-time faculty on sabbatical leave who may teach part of the year. lude on-site field supervisors.:										
3	Full-Time E	Equivalent (FTE) for Part-time Faculty										
Foi	rm Commen	uts										


Form SF-1:	orm SF-1: Salary Data for Full-Time Faculty and Select Administrators										
Fall Data for Cu	all Data for Current Academic Year										
School:											
Respondent:		Email:									
Title:	itle: Phone:										
	DUPLICATE FORM AS NECESSARY										

Name	Admin Code	Faculty Rank	% of Teaching Time	SO*	Contract Salary	Contrib. Services	Housing Value	Added Benefits	Pension Payments	TOTAL I-M	Comments
* Salary Override	,	,					1	1			•



15

																									_	_		_	•			•••	-			_		_
Form IPI Current Su				ona	ıl P	eer	r P	'nc	ofi	ile	R	≀e	po	or	t I	R	ec	ĮU	e	st																		
School:																																						
Respondent	:																				E	ma	il:															
Title:																					Р	hoı	ne:															
									Γ	DUI	PL	IC/	ATE	ΕF	OF	RN	ΛA	SI	NE	CE	SS	SAR	Υ															
ATS offers the ATS member annual operations format that me specially desing schools with the ATS of	institu ting bu aintair gned	itutions budget, ains the d Institu	that the denomiconfide tional P	y consination ntiality eer Pi	sidernal a y of trofile	r to b affiliat the p will	oe "p tion, beer be e	pee , et r ins ema	ers" tc.) stitu naile	on and utio ed t	n th id c ons to t	ne b con i' in the	bas npa ifor c Ch	is o are ma nief	of a the tio f E	an eir on I xe	y c sc by	of a tho pro tive	nu ol's ovide e C	ımk s st dinç offic	ber tati: g th	of sticene part of the part of	insti s wi beer he e	tutional of th those group figend of Ma	hár of th jure irch	eir s a	erist "pe s a Apri	ics ers. tota I. A	(i.e. " Th I, a\ TS '	, s ne ver	ize dat age	of a a e, c	eni ire or m	rollr pre ned	ner sen ian.	it, ted Th	in a	
You should gi	ive ea	each pro	file a na	ame w	vhich	ı is di	istin	nct a	and	d d	esc	crip	otiv	e, i	ide	enti	ifyi	ng	foi	· yo	ou t	he	con	mon thre	ad	ha	linl	ks th	ne s	ele	ecte	ed _l	рее	er s	cho	ols.		
Profile Name:																																						
List a minimu	m of fi	five to	maxin	num o	of 15	scho	ools	for	r yc	our	pro	ofil	e. <i>A</i>	۹ li	st (of	me	emb	ber	sc	ho	ols	can	be found	on	the	AT	Sw	ebs	site	;							
1																																						
2																																						
3																																						
4																																						
5																																						
6																																						
7																																						
8																																						
9																																						
10																																						Щ
11																																						
12																																						
13																																						
14																																						



Form RF-1:	Respondent	Form
------------	------------	------

Current Survey Year

School:

Form		Administrator Responsible Title	Phone Email
AF-1	Admissions Data for Entering Students		
CF-1	Completions by Race and Gender		
CF-2	Completions by Time and Gender		
CF-3	Completions by Placement and Gender		
CF-4	Graduation Rates by Degree Program		
DF-1	Development data		
EF-1	Enrollment by Race and Gender		
EF-3	Enrollment By Denomination		
EF-4	Previous Year Enrollment		
EF-5	Enrollment at Additional Locations and in Online Courses		
FF-1	Financial Data		
FF-2	Additional Financial Data		
IC-1	Institutional Characteristics		
IPPR	Institutional Peer Profile Report Request		
LF-1	Library Information		
PF-1	Personnel, Full-Time Faculty and Select Administrators		
PF-2	Personnel, Part-Time Faculty		
SF-1	Salary Data for Full-Time Faculty and Select Administrators		
X-3	Submit ARF Data		

Form Comments